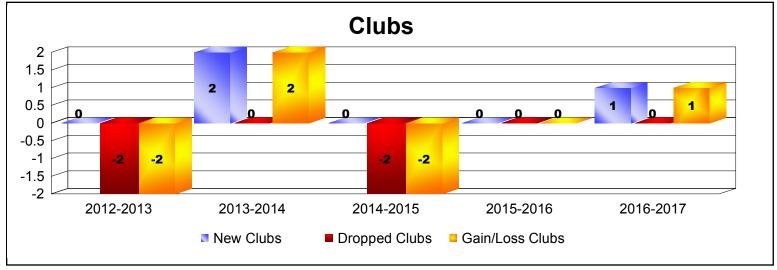
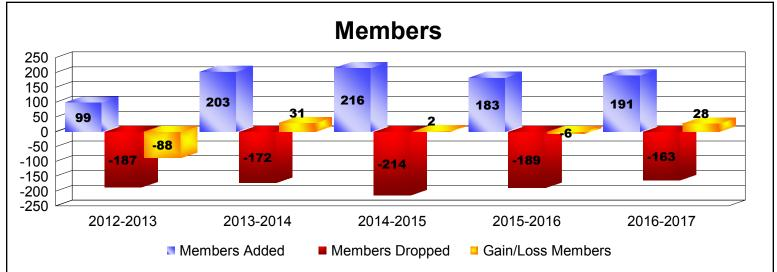
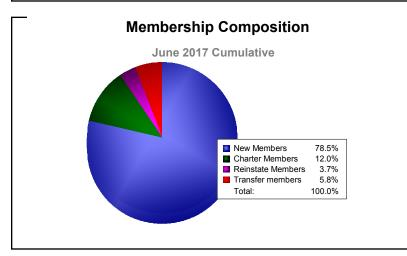
District 1 D

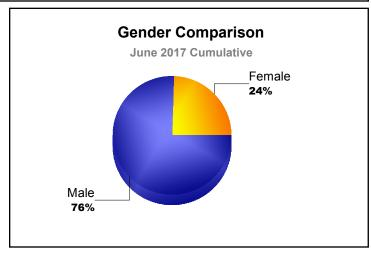
As of June 2017 Cumulative

Year	New Clubs	Dropped Clubs	Gain/ Loss Clubs	New Members	Charter Members	Reinstate Members	Transfer Members	Total Member Added	Total Members Dropped	Gain/ Loss Members
2012-2013	0	-2	-2	93	0	3	3	99	-187	-88
2013-2014	2	0	2	133	64	4	2	203	-172	31
2014-2015	0	-2	-2	189	12	8	7	216	-214	2
2015-2016	0	0	0	171	3	6	3	183	-189	-6
2016-2017	1	0	1	150	23	7	11	191	-163	28
Average	1	-1	0	147	20	6	5	178	-185	-7









MBR0065 Page 1 of 1 7/21/2017 12:47:56PM